

Access Your Labouré Qualtrics Account

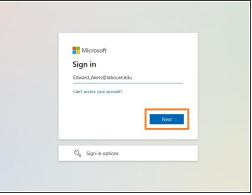
How to access your Labouré Qualtrics account.

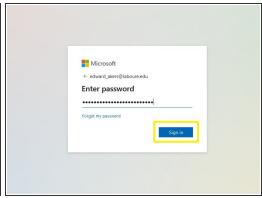
Written By: Edward Akers

Access Your Qualtrics Account

Step 1 — Signing In








- In your web browser of choice, navigate to <u>laboure.qualtrics.com</u>
- Choose My organization's single sign-on (SSO)
- If prompted, enter your Labouré email address on the Microsoft sign-in page and click Next.
- Enter your email password and click Sign in

Step 2 — Signed In



 You are now signed in. Click Create new project to get started with Qualtrics.