

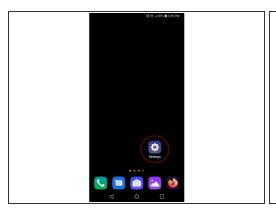
Android - Connecting to the Staff Wifi

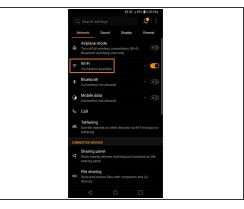
This guide will teach faculty and staff how to connect to the Laboure_Staff Wifi network from their Android device.

Written By: Edward Akers

Connect to Wireless on Android

Step 1 — Android - Connecting to the Staff Wifi



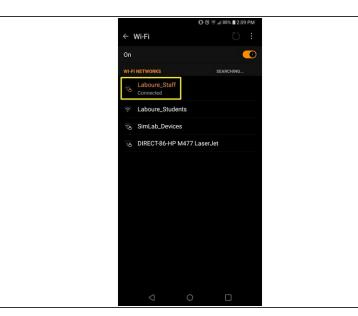




- From your home screen, tap on Settings
- Tap on Wi-Fi to display the networks in the area
- Tap on Laboure_Staff

Step 2





- Enter your LCAD username under Identity and your LCAD password under Password
- Tap Connect
- You are now connected to the Laboure_Staff network