

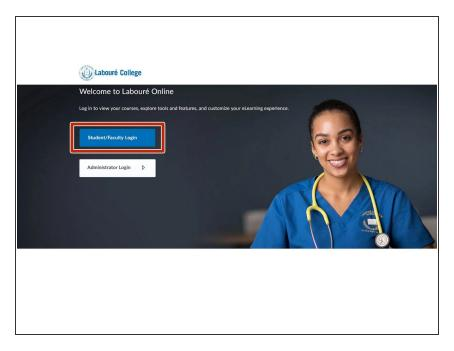
Sign into Brightspace

How to sign into Brightspace.

Written By: Wayne Peterson

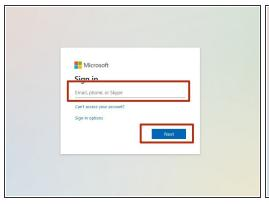
Sign into Brightspace

Step 1 — Navigate to Laboure.Brightspace.com

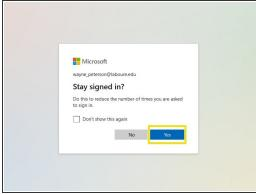


- Navigate to <u>Laboure.Brightspace.com</u>.
- Select Student/Faculty Login.

Step 2 — Sign in to Brightspace

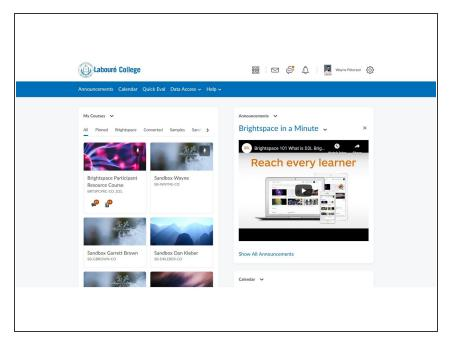






- Enter your Labouré email address.
- Enter the password to your Labouré email.
- If you are using a private computer, select yes.

Step 3 — Success



 Upon successful login, you will be greeted by your dashboard.